



Will your passions be quenched? Or fueled?

# The CL-Class

DYNAMICS	4
Engines	6
Transmissions	8
Handling	10
4MATIC™	12
COMFORT	14
Seating comfort	16
Control and display systems	18
Entertainment	20
SAFETY	24
PERFORMANCE	
AMG	32
COLOURS AND MATERIALS	
designo	36
Paint, combination options	38
Upholstery and trim	40
EQUIPMENT	
Equipment listing	42
AMG Performance Package	46
Accessories	48
TECHNICAL FEATURES	
Technical data	49
TEST DRIVE	50
MERCEDES-BENZ	
OWNERSHIP AND WEBSITE	52









# At the crossroads of passion and precision.

In the 2009 CL-Class, every detail has come together perfectly. Because every detail represents a choice. A choice to be, to make, to do the best. The result is our most sophisticated coupe ever.

The front and rear pillars linked by the powerful arch of the roof usually dominate the form of a coupe. In the case of the CL-Class, this is just one of many exciting design characteristics. Indeed, its entire formal vocabulary is an irresistibly eloquent invitation to take the wheel. Even at first glance, the CL seems to hug the road, ready to deliver an exceptional driving experience.

The impressive radiator grille and the high-tech headlamps give the front section its unmistakable identity. The muscular contours of the wings dominate the side view, while a distinctive arched shoulder line sweeps across the flanks of the vehicle and merges with the characteristic roof line.

Styling as dynamic as this inevitably raises expectations about performance. A look under the long hood confirms the presence of a powerhouse that is eminently worthy of a coupe like the CL. And you can choose from a range of wheel designs. Will it be sporty and athletic? Or elegant and understated? There are no wrong answers.

#### Even the power is sophisticated.

Raw power is one thing, but refined power is so much more rewarding.

The 5.5-litre V-8 engine in the CL550 4MATIC<sup>™</sup> produces 382 hp at 6,000 rpm and 391 lb-ft of torque at 3,000 rpm. Impressive, indeed.


To reduce engine weight and increase durability, the V-8 engine block is made of cast aluminium, a construction similar to that of Mercedes-Benz racecar engines. Innovative aluminium-silicon alloy cylinder sleeves help reduce friction by up to 50%. Yet with all its power, the engine remains smooth and efficient, thanks in part to four valves per cylinder, dual overhead cams (DOHC) and continuously variable intake and exhaust valve timing. Working in tandem, these technologies manage the air-fuel mixture to give the engine the power it needs, precisely when it needs it. The result? The CL550 4MATIC<sup>™</sup> goes from 0 to 100 km/h in a commanding 5.4 seconds.

The CL600's bi-turbo V-12 engine – one of the world's most powerful production car engines – produces 510 hp and a staggering 612 lb-ft of torque. From a standstill, 100 km/h is reached in a scant 4.6 seconds. Two turbochargers – one per cylinder bank – increase peak power, and power is most definitely what this engine is all about. After all, why have just one turbocharger when you could have two?

To ensure utmost durability and resilience, every Mercedes-Benz engine is subjected to rigorous testing.







### Mercedes-Benz transforms the transmission.

Our muscular powerhouses are balanced by transmissions of equal intelligence. The CL550 4MATIC<sup>™</sup> is the only car in its class to have a 7G-TRONIC 7-speed automatic transmission as standard equipment. This wide range of closely spaced gears gives the driver the ideal gear for virtually any driving situation, and makes for smoother cruising, more responsive acceleration and even improved fuel efficiency.

To accommodate its massive torque, the CL600 is fitted with a 5-speed automatic transmission. Its driver-adaptive technology actually learns how you like to drive and adjusts its shift points accordingly.

For an extra measure of fun, the CL550 4MATIC<sup>™</sup> and CL600 feature Touch Shift, allowing you to manually change gears via shift buttons on the rear of the steering wheel. You can also choose between "Comfort" and "Sport" shifting profiles to match your mood. And on our CL63 AMG and CL65 AMG we've included special AMG SPEEDSHIFT programming to improve the speed of gear changes up to 35% which translates to lively acceleration when desired.





Select gears via a simple tap of the DIRECT SELECT shift lever.



### Power on an even keel.

To elevate the smoothness and comfort of your ride, the CL-Class features the self-levelling AIRMATIC air suspension system to keep the ride height constant at all times, regardless of the load you are carrying. It even reduces pitch during heavy cornering, allowing you to master any terrain with total confidence.

To make your ride even more pleasurable, the Adaptive Damping System (ADS) works in tandem with AIRMATIC, allowing you to choose between three damper settings at the touch of a button – Auto, Comfort and Sport – with the latter, adopting a firmer suspension for sporty drivers.

No matter what your personal preference, the system constantly monitors driving input and road conditions, making necessary adjustments in as little as 50 milliseconds, to help you stay in control.

The CL600, CL63 AMG and CL65 AMG possess Active Body Control<sup>1</sup> (ABC) – one of the industry's most advanced suspension systems. ABC provides an excellent balance of ride comfort and handling, virtually eliminating body roll during cornering. This highly integrated system uses sensors and electronically controlled high-pressure hydraulics to dramatically reduce the effects of roll, vibration, pitch, dive and squat during aggressive driving or evasive manoeuvres

To ensure that the CL-Class is an automobile that grabs the road – and your imagination – handling is further enhanced by multi-link suspension that provides exceptional driving poise and control, while a five-arm rear multi-link design controls rear-wheel movement. Lightweight, high strength aluminium components add to the extensive list of reasons this is one of the most beguiling coupes ever crafted.

The ride height can be adjusted manually via the COMAND system for snowdrifts, low bottom clearance or rutted roads.





# Experience four seasons of control with 4MATIC.

For the first time ever, the 2009 CL550 4MATIC<sup>™</sup> comes standard with our fourth generation, fully automatic, permanent all-wheel drive system. It works seamlessly with our Electronic Stability Program (ESP<sup>®</sup>), enhancing your all-wheel advantage through curves in rain, snow or even sun.


Our 4MATIC<sup>™</sup> technology also incorporates our 4-Wheel Electronic Traction System (4ETS) which monitors each wheel for the first sign of slippage, and can individually brake slipping wheels to maintain the balance of power or reduce excess torque.

By continuously ensuring that power goes to the wheels with more grip, our 4MATIC<sup>™</sup> permanent all-wheel drive system can help get you going even if only one wheel has traction! This ensures that you get optimum control in all seasons and during all road conditions.





The 4ETS electronic traction system automatically transfers the drive to the wheels with the most grip as required and thus provides greater directional stability, even when the weather or road conditions are poor.



<sup>1</sup>No system, regardless of how advanced, can overcome physics or correct careless driving. Please always wear your seat belt. Best performance in snow is obtained with winter tires.







### Not so much an interior as an inner sanctum.

We've long been dedicated to creating true drivers' cars, where the environment of the driver is sacred space.

Like a first-class bespoke suit, the CL surrounds you with the best materials, coordinated to perfection. A sensual sanctuary awaits you with our hand-fitted PASSION leather upholstery highlighted by high-gloss Burl Walnut<sup>1</sup> or Poplar<sup>2</sup> wood trim. Understated matte Burl Walnut or elegant Dark Ash wood trims are also available on the CL550 4MATIC<sup>™</sup> and CL600. Our soft, luxurious *designo* Alcantara roof liner perfectly complements any combination. Each finishing touch is carefully thought out, such as the heated steering wheel for cold mornings and chilly nights<sup>3</sup>.

Plus, there's our THERMOTRONIC climate control system to envelop the cabin with individual heating and cooling controls for driver and front passenger. Set to the Auto position, our system even monitors sunlight intensity and seat occupancy, determining which side of the car requires greater cooling and adjusting the temperature and airflow accordingly. A final superb addition is the sliding glass sunroof with power-tilt function for those idyllic summer evening drives. Enjoy.

<code>'Standard on the CL550 4MATIC,™ CL63 AMG, CL65 AMG. Optional on the CL600. <sup>2</sup>Standard on the CL600, not available CL550 4MATIC,™ CL63 AMG, CL65 AMG. <sup>3</sup>Not available on the CL63 AMG.</code>



#### In the Drive-Dynamic multicontour front seats, seat memory recalls the exact settings of the inflatable pneumatic cushions.



## Pleasure. An engineering principle.

In a CL, feeling good is an exact science. That's why our front seats are designed to embrace you, offering unrivalled comfort and security. Simply touch a few buttons on the COMAND controller to adjust the air cushions in the seat, back, lumbar and shoulder regions to suit your precise individual seating preferences and those of your front passenger. Recognized internationally for their superior orthopaedic design, the standard seats in a CL are exceptionally customizable and comfortable, making even the longest road trip a journey in luxury.

To transform these seats into even more, consider the following options: adding the Drive-Dynamic multicontour front seats<sup>1</sup> for the ultimate in ergonomics. Thirteen pneumatic chambers may be adjusted in the lumbar, lower cushion and side-bolster areas. Four levels of massage help fight fatigue. For added control when cornering, the system continuously monitors driving conditions and adjusts air chambers within the seat for added support, helping to counteract lateral G-forces. Three levels of heating and ventilation are also available for the driver and front passenger seats. The Climate Comfort front seats<sup>2</sup> keep you cool by gently circulating air through perforations in the seat and backrest.

We've also been careful not to slight rear passengers who will enjoy individual seats with a fold-down centre armrest and over 36" of headroom. For increased rear passenger comfort, the backs of the front seats in the CL-Class are contoured, creating more leg and knee room for those in the rear. Spread out and luxuriate in the ride.

<sup>1</sup>Only available on the CL550 4MATIC<sup>™</sup> and CL63 AMG as part of the Premium Package. Standard on the CL600 and CL65 AMG. <sup>2</sup>Only available on the CL550 4MATIC<sup>™</sup> as part of the Premium Package. Standard on the CL600, CL63 AMG and CL65 AMG.

# Remarkably sophisticated, yet surprisingly simple.

Sophistication shouldn't mean complication. And Mercedes-Benz believes that clearly laid-out controls make tasks easier and ultimately, driving safer.

With this in mind, we developed the COMAND control and display system. It utilizes a high-resolution 8" colour screen situated next to the instrument cluster to relay valuable information clearly and directly in your field of vision. COMAND is operated by the COMAND controller – a simple push button dial placed on the front centre arm rest. So you have mastery of seat adjustments, climate control, the harman/kardon<sup>®</sup> LOGIC7<sup>®</sup> surround sound system and the GPS-based navigation system all at your will. Should you prefer, you can even direct your CL via LINGUATRONIC voice control instead of using the COMAND controller. And naturally, the CL-Class features built-in Bluetooth integration.

The sublime simplicity and functionality of the COMAND Controller system, standard on the CL-Class, is further enhanced by a hard drive-based navigation system, freeing you from the annoyance of having to ensure the right navigation DVD or CD is always at hand. An added advantage of this system is that it allows both map-based and arrow-type navigation on the central 8" colour display, affording you that extra measure of convenience and security.

To display potential hazards behind you when backing up there's a highresolution Rear View Camera. Now here's something even more ingenious the radar-based Advanced Parking Guidance system<sup>1</sup>. It helps you when you're looking for a parking space, calculates the vehicle width and displays a successful steering angle to help you reverse in. Plus, the display offers you a bird's eye view of the space. So tricky parking isn't tricky anymore.

<sup>1</sup>Available as part of an option package on the CL550 4MATIC<sup>™</sup> and CL63 AMG. Standard on the CL600 and CL65 AMG. <sup>2</sup>DISTRONIC PLUS Adaptive Cruise Control is no substitute for active driving involvement. It does not react to stationary objects, nor recognize or predict the curvature and lane layout of the road or the movement of vehicles ahead, and can only apply a maximum of 40% of vehicle braking power. Available as part of an option package on the CL550 4MATIC<sup>™</sup> and CL63 AMG. Standard on the CL600 and CL65 AMG. The intelligent DISTRONIC PLUS Adaptive Cruise Control<sup>2</sup> is offered only by Mercedes-Benz. For the CL-Class, this technology determines whether you're closing in on a vehicle too quickly and starts braking even if your foot is still on the gas pedal, to maintain the selected following distance. If necessary, DISTRONIC PLUS can bring you to a complete stop.









# There's superb performance inside, too.

The ideal accompaniment for the CL's dynamics is magnificent entertainment. The show begins with a harman/kardon<sup>\*</sup> LOGIC7<sup>\*</sup> surround sound system. It features unparalleled sound quality with six hundred watts of power, 14 speakers and format capabilities including a PCMCIA interface for reading and storing hundreds of MP3's from memory cards on its internal hard drive. CD, DVD-audio and DTS (digital theatre sound) formats are transformed into digital masterpieces.

For your added enjoyment and safety, the MP3-compatible 6-disc, single slot CD changer (including all control buttons) is perfectly positioned beneath a convenient, one-touch-opening cover on the dashboard console. You'll be able to switch from MP3's to audio DVD's, CD's and WMA's almost as effortlessly as you can switch gears.

With over 100 premium channels of the best music, sports, news, talk and entertainment programming on Canadian radio, SIRIUS Satellite Radio<sup>1</sup> provides non-stop options for your listening pleasure. And while you're tuned in to your favourites, the cabin acoustics are monitored and automatically adjusted when needed to optimize your audio experience. The sound system even automatically drops volume if your phone should ring. Sounds nothing less than perfect.



<sup>1</sup>© 2008 SIRIUS Satellite Radio Inc."SIRIUS," the SIRIUS dog logo and related marks are trademarks of SIRIUS Satellite Radio Inc. Complimentary 6 months of service included. Monthly subscription required for service thereafter.





## Wise men say there are no accidents. We'd like to prove them right.

The integral safety concept from Mercedes-Benz is the guiding force behind a series of linked technologies that come into play in the critical moments before, during and after an accident.

First, the Electronic Stability Program (ESP\*) continuously monitors your vehicle's motion to help keep it going in your intended direction. If ESP\* detects wheel spin, severe understeer (plowing) or oversteer (fishtailing), the system can brake individual wheels and reduce engine power to help bring the vehicle back under control!

And the CL-Class is equipped with the ADAPTIVE BRAKE system to dry the brake pads off periodically when the windshield wipers are on. Brake Assist (BAS) automatically boosts braking power, applying the brakes faster and harder than average human reaction in case of an impending collision.

Active Bi-Xenon headlamps and cornering lights follow your steering movements to illuminate potential hazards on curves and in corners.

Plus Night View Assist<sup>2</sup> detects objects up to 500 feet away with state-of-the-art infrared projectors. This system then converts the reflected light into visible images on the instrument panel's crystalline display. Night View Assist is part of our commitment to innovations that literally change how you see the road.

<sup>I</sup>No system, regardless of how advanced, can overcome the laws of physics or correct careless driving. Please always wear your seat belt. Best performance in snow is obtained with winter tires. <sup>3</sup>Night View Assist does not replace the use of headlamps and should not be used as the primary visual source for the driver. Available on the CL550 4MATIC<sup>™</sup> and CL63 AMG as part of the Premium Package. Standard on the CL600 and CL65 AMG.





### Technology that expects the unexpected.

Mercedes-Benz is the first and only automaker to offer built-in technology to protect you in the event of danger.

A revolution in safety, this technology continuously monitors inputs from the Electronic Stability Program (ESP\*) and Brake Assist features. If circumstances suggest the likelihood of an accident, it will take action automatically to help better protect vehicle occupants before a possible collision occurs.

It's simple: The technology activates in the event of danger, anytime evasive steering manoeuvres are detected. This revolution in safety can also adjust the occupied front passenger's seat to help ensure optimum air bag and seat belt effectiveness. If severe skidding indicates a rollover is imminent, the windows and sunroof will automatically close. In vehicles equipped with Drive-Dynamic multicontour front seats<sup>1</sup>, the front seat cushions and seatbacks will also inflate in the event of danger to help keep occupants situated. When driving conditions return to normal, the seat belt tensioners will automatically release. Perhaps most amazing, all this happens in just seconds.





### Beneath its velvet glove, an iron fist.

Behind all its beautiful interior appointments, the CL boasts a powerful combination of strength and innovation. Its advanced construction employs a series of reinforced crumple zones and advanced technology that protects you in an accident. Many crucial areas of the CL-Class body are composed of High-Strength/Low-Alloy and Ultra High-Strength/Low-Alloy steel for optimum protection. Sophisticated crumple zones also help divert some of the force of an impact around your vehicle.

The CL-Class further benefits from the 11-way protection of a 9 air bag system, including two-stage front air bags and front and rear side-impact air bags! This design includes full-length window curtain air bags on the front and rear windows to help protect all passengers from head injuries and broken glass in side impacts and rollovers. Working in tandem with the air bags are Emergency Tensioning Devices (ETDs) and belt force limiters. If a collision exceeds a preset threshold, the ETDs instantly remove the slack from your seat belt. Belt force limiters allow some give in the seat belts to help minimize seat-belt strain.

<sup>1</sup>WARNING: The forces of a deploying air bag can cause serious or fatal injuries to a child under age 13. Children under 13 should be seated in the back seat if possible. See Operator's Manual for additional warnings and information on air bags, seat belts and child seats.



### When every second counts, count on us.

In the urgent moments just after an accident, our built-in technology helps minimize risk to you and your passengers and aids rescue efforts. Following a collision, our intelligent system automatically carries out a range of safety measures: the engine shuts off and hazard signals and emergency interior lighting switch on, the side windows are lowered and the doors are unlocked. Cutting points on the windshield and rear window help emergency responders identify the sections of the A and C pillars that can be cut should it be necessary to tear off the roof. And anytime an air bag or Emergency Tensioning Device is activated, the vehicle engages the standard TeleAid System<sup>1</sup>, putting your vehicle in touch with the TeleAid Emergency Response Center, where trained specialists can assess the situation and alert emergency services. Mercedes-Benz understands that when it comes to safety, time is of the essence.







# The car Formula One drivers like to drive to work in.

With so much breathtaking power the dilemma becomes which of our CL-Class AMG's to choose? The CL63 AMG boasts the world's most powerful naturally-aspirated V-8 production engine which generates 518 hp and 465 lb-ft of torque. It's combined with a 7G-TRONIC 7-speed automatic transmission with AMG SPEEDSHIFT programming that offers a choice of three different shift modes. The CL65 AMG arrives with an AMG 6.0-litre V-12 bi-turbo engine that delivers a staggering 603 hp and 738 lb-ft of torque. This kind of torque needs to be harnessed with a 5-speed automatic transmission with AMG SPEEDSHIFT enhancements.

Each of these AMG jewels offers the AMG sport suspension based on Active Body Control (ABC), a high-performance braking system with composite discs at the front and rear, plus twin sliding calipers at the front. Two chromed dual tailpipes crown the AMG sports exhaust system. And by now you will have duly noted the sleek exterior styling including a front apron with enlarged air intakes, side skirts, a rear apron and AMG 20" 5-spoke alloy wheels with staggered performance tires!

Of course, everyone you pass will notice, too.

1Not recommended for winter use.

## Even top athletes like a little pampering.

The CL63 AMG and CL65 AMG are top athletes with a penchant for impeccable luxury. The CL63 AMG sports handsome PASSION leather upholstery in three two-tone combinations, while the CL65 AMG tops it off with the diamond pattern of the Exclusive PASSION leather appointments. You'll find them on the side panels of the doors, for example.

Then there's the detailing that graciously elevates both models. Such as the AMG sport seats with horizontal fluting, and AMG badging on the backrests of all four seats. The AMG instrument cluster immediately catches the eye with its stylized AMG main menu including RACETIMER. The door sill panels are brushed stainless steel with an embossed AMG signature. And even the pedals are distinguished, combining brushed stainless steel with functional rubber studs for a firm grip. Your right foot has never had it better.









# As individual as you are.

It goes without saying that you can always expect the best from the CL-Class. So we endeavour to exceed your expectations with exquisite materials and finishing touches that display a meticulous attention to detail. A *designo* interior offers an unparalleled statement in luxury, comfort and personal taste. Choose from an extensive range of hand-fitted *designo* aniline leather seats with characteristic ten-rib vertical fluting and a high-quality *designo* insignia in the backrests. The armrests for the doors and centre console are also upholstered with *designo* leather and finely coordinated trim elements. Alcantara roof lining in anthracite completes the package.

See your dealer for details.

## The ultimate designer is you.



Here's your chance to create and customize your CL-Class vehicle to immaculate perfection. It's all a matter of selecting the exact combination of exterior paint colour, solid or metallic finish and your ideal interior. Mercedes-Benz has thoughtfully developed a unique paintwork that incorporates microscopically small ceramic particles for incredible resistance to scratches and the elements. The result? Whichever paint finish you choose, your CL will continue to shine for years to come.

	PASSION LEATHER	Black/Black	Savanna Beige/Cashmere Beige	Sahara Beige/Black	Cognac Brown/Black	Basalt Grey/Dark Basalt Grey	EXCLUSIVE PASSION LEATHER	Black/Black	Savanna Beige/Cashmere Beige	Sahara Beige/Black	Cognac Brown/Black	Basalt Grey/Dark Basalt Grey
SOLID PAINT												
Black		٠	•	•	٠	٠		٠	•	٠	•	•
Calcite White		٠	0	0	•	٠		٠	0	0	•	•
METALLIC PAINT												
Chromite Black		٠	٠	٠	٠	٠		٠	٠	٠	٠	٠
Obsidian Black		٠	٠	•	٠	٠		•	•	٠	٠	•
Tanzanite Blue		0	•	•	0	٠		0	٠	٠	0	•
Flint Grey		•	0	0	0	0		•	0	0	0	0
Germanite Grey		٠	0	•	0	٠		•	0	٠	0	•
Carneol Red		٠	•	•	0	٠		•	٠	٠	0	•
Cubanite Silver		٠	0	0	٠	0		•	0	0	•	0
Iridium Silver		٠	0	0	٠	٠		•	0	0	•	•
Sanidine Beige		٠	•	•	٠	0		•	•	•	•	0
Diamond Bright White		•	0	0	•	•		٠	0	0	•	•

Recommended combination

O Possible combination

### SOLID PAINT



040 Black



650 Calcite White<sup>1</sup>



799 Diamond Bright White<sup>2</sup>





112 Chromite Black



197 Obsidian Black



359 Tanzanite Blue



368 Flint Grey



494 Germanite Grey



544 Carneol Red



723 Cubanite Silver



775 Iridium Silver



798 Sanidine Beige



### PASSION LEATHER



801 Black/Black



804 Savanna Beige/Cashmere Beige



805 Sahara Beige/Black



807 Cognac Brown/Black



808 Basalt Grey/Dark Basalt Grey

### **EXCLUSIVE PASSION LEATHER**



511 Black/Black



514 Savanna Beige/Cashmere Beige



517 Cognac Brown/Black



518 Basalt Grey/Dark Basalt Grey





731 Burl Walnut (high-gloss)



729 Poplar



736 Dark Ash



H03 Burl Walnut (matte)



H73 AMG Carbon Fibre



515 Sahara Beige/Black

INDIVIDUAL EQUIPMENT (SELECTION)	CL550 4MATIC™	CL600	CL63 AMG	CL65 AMG	INDIVID
TRANSMISSION					EXTERIO
7G-TRONIC 7-speed automatic transmission	•	-	-	-	19" 9-tv
5-speed automatic transmission	-	٠	-	-	AMG 19
7G-TRONIC 7-speed automatic transmission with AMG SPEEDSHIFT enhancements	-	-	•	-	AMG 20 AMG 20
5-speed automatic transmission with AMG SPEEDSHIFT enhancements	-	-	-	•	AMG 20
DIRECT SELECT gearshift with steering wheel gearshift buttons	•	•	-	-	Active B with was
DIRECT SELECT gearshift					Electron
with steering wheel shift paddles	-	-	•	•	Remote
TRACTION/STABILITY					Electron
4MATIC <sup>™</sup> permanent all-wheel drive with 4ETS	•	-	-	-	with turi
Active Body Control (ABC)	-	٠	٠	٠	Tinted ir
Parameter steering	•	•	•	٠	Heated with two
Electronic Stability Program (ESP*) including ABS and traction control (ASR)	•	•	•	•	INTERIO
ADAPTIVE BRAKE system with hill start assist	•	٠	٠	٠	14-way with 3-p
Brake Assist (BAS)	•	٠	٠	•	Multicor
AUDIO/VISUAL/COMMUNICATION					
COMAND APS with navigation and PCMCIA interface for MP3 playback from memory cards	•	•	•	•	Drive-Dy with ma
harman/kardon <sup>*</sup> LOGIC7 <sup>*</sup> surround sound system	•	•	•	•	Climate (heated
SIRIUS Satellite Radio <sup>1</sup>	•	•	•	•	Burl Wal
Cellular Telephone Preparation with Bluetooth Adaptor				•	Poplar w
LINGUATRONIC voice control	•	•	•	-	Burl Wal
	•	-	-	-	

INDIVIDUAL EQUIPMENT (SELECTION)	CL550 4MATIC <sup>™</sup>	CL600	CL63 AMG	CL65 AMG
EXTERIOR				
19" 9-twin spoke alloy wheels	•	•	-	-
AMG 19" 5-spoke alloy wheels	O <sup>2</sup>	-	-	-
AMG 20" 5-spoke alloy wheels (769)	-	-	•	-
AMG 20" 5-twin spoke forged alloy wheels	-	-	<b>O</b> <sup>2</sup>	-
AMG 20" 5-spoke alloy wheels (789)	-	-	-	•
Active Bi-Xenon headlamps with washers and cornering lights	•	•	•	•
Electronic parking brake with convenience release function	•	•	•	•
Remote trunk release with power-assisted soft closure	•	•	•	•
Electronically adjustable heated exterior mirrors with turn signal indicators and power folding function	•	•	•	•
Tinted infrared reflecting glass	•	•	•	•
Heated windshield washer system with two-stage rain-sensing windshield wipers	•	•	•	•
INTERIOR				
14-way power adjustable heated front seats with 3-position memory	•	•	•	•
Multicontour front seats	٠	-	•	-
Drive-Dynamic multicontour front seats with massage function	O <sup>2</sup>	•	0 <sup>2</sup>	•
Climate Comfort front seats (heated and ventilated)	O <sup>2</sup>	•	•	•
Burl Walnut wood trim (high-gloss)	•	0	•	•
Poplar wood trim	-	•	-	-
Burl Walnut wood trim (matte)	0	0	O <sup>3</sup>	0

### INDIVIDUAL EQUIPMENT (SELECTION)

INDIVIDUAL EQUIPMENT (SELECTION)	CL550 4MATIC <sup>™</sup>	CL600	CL63 AMG	CL65 AMG
Dark Ash wood trim	0	0	0	0
AMG Carbon Fibre trim	-	-	0 <sup>2</sup>	-
PASSION Leather upholstery	٠	-	•	-
Exclusive PASSION Leather upholstery	-	-	-	•
Exclusive PASSION Leather upholstery with designo styling	-	٠	-	-
designo Alcantara roof liner	-	٠	•	•
Leather/wood heated steering wheel	٠	٠	-	•
Steering wheel shift paddles	-	-	٠	٠
Power-tilt/sliding glass sunroof	٠	٠	٠	٠
THERMOTRONIC automatic climate control	٠	٠	٠	٠
Auto-dimming mirrors (rearview and driver's side)	٠	٠	٠	٠
Ambient lighting	٠	٠	•	•
Pneumatic rear headrests	٠	٠	•	•
Power-tilt/telescoping steering column with 3-position memory	•	•	•	•
Power windows with one-touch express up and down	٠	٠	٠	٠
Power rear window sunshade	٠	٠	٠	٠
CONVENIENCE				
SmartKey with panic button	٠	٠	٠	٠
KEYLESS-GO	O <sup>2</sup>	٠	O <sup>2</sup>	٠
PARKTRONIC	٠	-	٠	-
Advanced Parking Guidance	O <sup>2</sup>	٠	0 <sup>2</sup>	O <sup>2</sup>
Integrated garage door opener	٠	٠	٠	٠
Continuously variable doorhold system	٠	٠	•	•
Locator lighting with headlamp switch-off delay	•	•	•	•

INDIVIDUAL EQUIPMENT (SELECTION)	CL550 4MATIC	CL600	CL63 AMG	CL65 AMG
Steering wheel moves up automatically for easier entry and exit (EASY-ENTRY)	•	•	•	•
Cruise control	•	•	•	٠
DISTRONIC PLUS Adaptive Cruise Control	O <sup>2</sup>	•	0 <sup>2</sup>	•
SAFETY				
Dual-front, side (front and rear), window curtain air bags and knee air bag (driver's side only)	•	•	•	•
Four 3-point seat belts; front height-adjustable, rear with automatic belt-height adjustment	•	•	•	•
Belt tensioners with belt-force limiters	•	•	•	٠
ISOFIX child seat mounts	•	•	•	٠
TeleAid Emergency Calling System <sup>4</sup>	•	•	•	٠
Anti-theft alarm system with tow-away protection	•	•	•	٠
Tire Pressure Monitoring System	•	•	•	٠
Rear view camera	•	•	•	٠
Night View Assist	O <sup>2</sup>	•	O <sup>2</sup>	•
Blind spot monitoring	0 <sup>2</sup>	•	0 <sup>2</sup>	•

 Standard O Optional - Not Available

1© 2008 SIRIUS Satellite Radio Inc."SIRIUS", the SIRIUS dog logo and related marks are trademarks of SIRIUS Satellite Radio Inc. Complimentary 6 months of service included. Monthly subscription required for service thereafter. <sup>2</sup>Available as part of an option package. <sup>3</sup>Not available in conjunction with AMG Performance Package. <sup>4</sup>First year's monitoring provided at no cost. Subscription is required for service to be active thereafter. TeleAid operates only where cellular and Global Positioning System coverage is available.

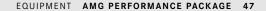
EQUIPMENT PACKAGES	CL550 4MATIC <sup>TM</sup>	CL600	CL63 AMG	CL65 AMG
CL550 4MATIC <sup>™</sup> PREMIUM PACKAGE: Drive-Dynamic multicontour front seats. Climate Comfort front seats. Night View Assist. KEYLESS-GO.	0	-	-	-
<b>CL63 AMG PREMIUM PACKAGE:</b> Drive-Dynamic multicontour front seats. Night View Assist. KEYLESS-GO.	-	-	0	-
AMG SPORT PACKAGE: AMG-design front air dam, side skirts and rear apron. AMG 19" 5-spoke alloy wheels. All-Season Tires.	0	-	-	-
AMG PERFORMANCE PACKAGE: AMG 20" 5-twin spoke forged alloy wheels. Performance Package. Electronic speed limiter deletion. AMG Carbon Fibre Trim.	-	-	0 <sup>1</sup>	-
<b>DISTRONIC PLUS PACKAGE:</b> DISTRONIC PLUS Adaptive Cruise Control. Advanced Parking Guidance. Blind Spot Monitoring.	0	-	0	-

Standard O Optional – Not Available











# Looks are everything.

For those who value exclusive sportiness and a more aggressive character, the CL63 AMG Performance Package allows you to give your automobile its own distinctive identity. It features all the refinement and power of the CL63, with a bolder approach and edgier appearance. In addition to Electronic Speed Limiter Deletion, the AMG Performance Package includes 20" 5-Twin-Spoke Forged Wheels – giving you more agile handling and responsive steering thanks to reduced wheel weight, and AMG Carbon Fibre Trim.

## Make the most of your CL-Class.



Beyond our legendary standard features and attractive options is an array of practical and elegant accessories. These genuine Mercedes-Benz finishing touches refine the power, style and convenience of your CL-Class. From a Bluetooth adaptor that keeps you connected to AMG 20" accessory wheels, no detail is too small from keeping your vehicle all it can be.

#### iPod<sup>®</sup> Integration Kit

You've spent time carefully filling your iPod® with the great music you love. Now you can enjoy every minute of every song as you cruise in your CL-Class, courtesy of the iPod® Integration Kit.





#### Chrome mirror housing

These high-sheen exterior housings perfectly complement our range of coordinated exterior refinements.

#### Door sill panels

High quality door sill panels made from ground stainless steel offer a significant upgrade in the first impressions department. Each of the two-panel set features chrome-backed Mercedes-Benz lettering with glass inlay.

#### AMG 20" accessory wheels

Sporty yet beautiful, these accessory AMG 20" 5-spoke wheels ideally complement the self-assured style of your CL-Class.





	CL550 4MATIC™	CL600	CL63 AMG	CL65 AMG
Engine type	DOHC 32-valve V-8	SOHC bi-turbo 36-valve V-12	DOHC 32-valve V-8	SOHC bi-turbo 36-valve V-12
Total displacement	5,461-cc	5,513-cc	6,208-cc	5,980-cc
Net power	382 hp @ 6,000 rpm	510 hp @ 5,000 rpm	518 hp @ 6,800 rpm	603 hp @ 4,800 rpm
Net torque	391 lb-ft @ 3,000 rpm	612 lb-ft @ 1,800-3,500 rpm	465 lb-ft @ 5,200 rpm	738 lb-ft @ 2,000-4,000 rpm
Acceleration <sup>1</sup> , 0-100 km/h	5.4 seconds	4.6 seconds	4.6 seconds	4.4 seconds
Approximate top speed <sup>2</sup>	250 km/h	250 km/h	250 km/h	250 km/h
Tires, front rear	255/40 R 19 275/40 R 19	255/40 R 19 275/40 R 19	255/35 R 20 275/35 R 20	255/35 R 20 275/35 R 20
Fuel economy <sup>3</sup> , combined city/highway estimate	9.7-15.4 L/100 km	11.5-18.4 L/100 km	To be determined	To be determined
Fuel tank capacity	90.0 litres (with 11.0-litre reserve)			
Fuel requirement	Premium unleaded gasoline	Premium unleaded gasoline	Premium unleaded gasoline	Premium unleaded gasoline
Dimensions⁴ Wheelbase Overall length Overall height Overall width incl. mirrors	116.3 in/2,955 mm 199.4 in/5,065 mm 55.8 in/1,418 mm 84.2 in/2,139 mm	116.3 in/2,955 mm 199.4 in/5,065 mm 55.9 in/1,419 mm 84.2 in/2,139 mm	116.3 in/2,955 mm 200.2 in/5,084 mm 55.8 in/1,418 mm 84.2 in/2,139 mm	116.3 in/2,955 mm 200.2 in/5,084 mm 55.9 in/1,419 mm 84.2 in/2,139 mm
Curb weight	4,485 lb/2,035 kg	4,890 lb/2,220 kg	4,597 lb/2,085 kg	5,016 lb/2,275 kg
Trunk capacity	17.3 cu ft/490 litres			

<sup>1</sup>Stated rates of acceleration are based on manufacturer's track results and may vary depending upon model, environmental and road surface conditions, driving style, elevation and vehicle load. <sup>2</sup>Electronically limited. <sup>3</sup>These estimates are based on Transport Canada testing methods. The actual fuel consumption of this vehicle may vary. Refer to the *Fuel Consumption Guide*. <sup>4</sup>Dimensions shown are for models with standard equipment.

## To be continued. With a test drive.

Nowhere is a Mercedes-Benz so convincing as on the road. It is only there that you can fully experience the effortlessly superior handling that makes this car so special. You can feel how the powerful engine drives the vehicle onwards and how the precise steering movements have a direct effect on your own mood. The special atmosphere that arises during a drive in a Mercedes-Benz cannot be put down on paper. That's why we would like to invite you to reserve an appointment for a test drive at your local Mercedes-Benz dealer. Or visit www.mercedes-benz.ca. We look forward to seeing you.





## A passion for things done right.

It's what you expect from Mercedes-Benz. A passion for craftsmanship and attention to detail is what sets Mercedes-Benz apart from all other manufacturers. This passion drives us to set new standards in design, performance, comfort and safety. To continually build on the legendary traditions of Mercedes-Benz. And to provide you with an ownership experience unlike any other, including the valuable benefits described below.

#### 24-hour Roadside Assistance

During the basic warranty coverage of 48 months and the time duration of the optional Extended Limited Warranty, Mercedes-Benz Roadside Assistance will be at your service. We'll bring you some gas, replace a flat tire with your spare, or jumpstart your car. In the event of a mechanical breakdown, if attempts by our Roadside Assistance technician have not made your vehicle safely operable, towing service will be provided to the nearest Mercedes-Benz dealership. Assistance is available 24 hours a day, every day, to anyone driving a Mercedes-Benz anywhere in Canada or the continental U.S<sup>1</sup>

#### Wear and tear coverage

For 24 months or 40,000 km (whichever comes first) many items normally considered "wear and tear," such as light bulbs, brake pads and discs, are covered. If necessary, an authorized Mercedes-Benz dealer will replace these parts at no charge to you.

#### **Mercedes-Benz warranties**

The Mercedes-Benz New Vehicle Limited Warranty covers defects in materials or workmanship for 48 months or 80,000 km, whichever occurs first. To widen your window of confidence, you can opt for a Mercedes-Benz Extended Limited Warranty as well<sup>2</sup>

### Customer service

Owning a Mercedes-Benz means that when you have a question, we're here to help. Customer Service is open from 9 a.m. to 5 p.m. EST, Monday through Friday, and is staffed with knowledgeable Mercedes-Benz people who can talk you through the finer points of working your car's audio system – or even assist you in locating the nearest Mercedes-Benz dealership. Just call 1-800-387-0100. It's that simple.

#### Trip interruption reimbursement

If a breakdown covered by your New Vehicle Limited Warranty occurs more than 80 km from your home, leaves your Mercedes-Benz vehicle inoperable or unsafe to drive, and requires overnight repairs, we've got you covered. You will be reimbursed up to \$500 for hotel accommodations and up to \$600 for alternative travel expenses per incident while your car is being repaired at an authorized Mercedes-Benz dealership.

## Log on to learn more at mercedes-benz.ca

Looking for more Mercedes-Benz information? Visit mercedes-benz.ca to open an online window to Mercedes-Benz Canada. Get information about any model, including financing and leasing options, upcoming vehicles, or purchase Mercedes-Benz the Collection gifts and personal accessories. Our website also offers details about the Mercedes-Benz Extended Limited Warranty, Mercedes-Benz Ownership, and the history of Mercedes-Benz.



<sup>1</sup>Vehicle must be accessible from main roads. Roadside Assistance may involve charges for parts, service and towing. Depending on the circumstances, these services may be provided by an outside service provider, courtesy of Mercedes-Benz Roadside Assistance. For full details of the Roadside Assistance Program, please see your dealer. <sup>2</sup>Please see your dealer for warranty details as well as for terms, conditions and pricing for extended warranty options.

#### © 2008 Mercedes-Benz Canada Inc.

All illustrations and specifications contained in this brochure are based on the latest product information available at the time of publication. Mercedes-Benz Canada reserves the right to make changes at any time, without notice, in colours, materials, equipment, specifications and models. Any inaccuracies in colours shown are due to reproduction variations of the printing process. Some vehicles may be shown with non-Canadian equipment. Some vehicles may be shown without side marker lights. Some vehicles are shown with optional equipment available at extra cost. Some optional equipment may not be available on all models. For current information regarding the range of models, standard features, optional equipment and/or colours available in Canada and their pricing, contact your nearest authorized Mercedes-Benz dealer or visit mercedes-benz.ca. harman/kardon and LOGIC7 are registered trademarks of Harman International Industries Inc. iPod is a registered trademark of Apple Computer, Inc.

Printed in Canada MBC-08-CL09-840E

Mercedes-Benz Canada Inc. 98 Vanderhoof Avenue, Toronto, Ontario M4G 4C9 1-800-387-0100 www.mercedes-benz.ca

